

Send Some Halloween Cheer!

To print out this assortment of Cricket greeting cards, follow the instructions below. Four different cards will print on each page.

- 1. Insert the correct paper into your printer. Cardstock paper will help your cards look and feel their best.
- 2. Print pages 2-4.
- 3. Place the same paper back in the printer so that the blank side will be printed on.
- 4. Print page 5 three times.
- 5. Cut out each card, fill in the To and From areas and spread cheer to everyone you know.

Happy Halloween from all of us at Cricket Media.





Where do baby ghosts go while their parents work?

9

E

9

To the day-scare center


HALLOWEEN

HAPPY







How do ghosts measure distance in space?









Why did the ghost go to the hospital?







To:

From:

HAPPY HALLOWEEN!

From:

To:

HAPPY HALLOWEEN!

icke

Cricket

To:

From:

HAPPY HALLOWEEN!

To:

From:

HAPPY HALLOWEEN!



